

INTERIM REPORT JANUARY-JUNE 2013

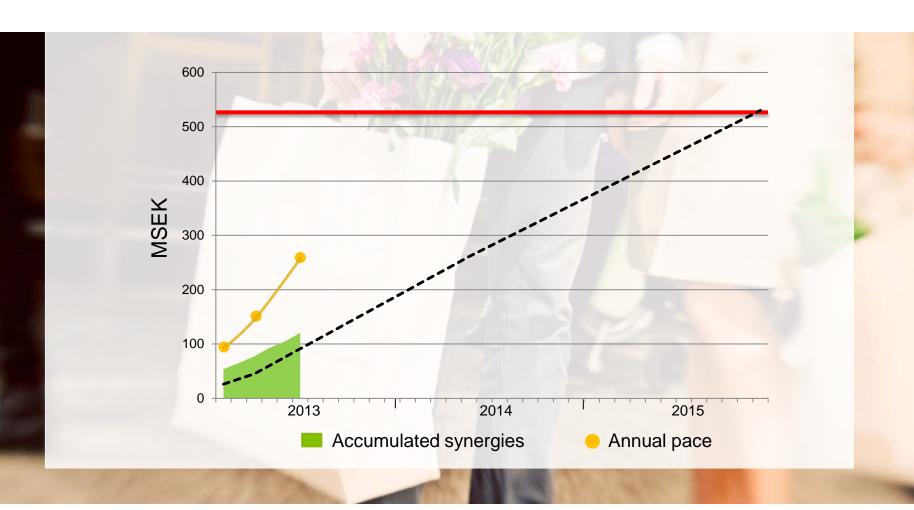
2013-07-18 | Per Lindberg, CEO and President, and Susanne Lithander, CFO

1



ALREADY HALF WAY TO REALISING SYNERGY TARGET

ANNUAL PACE OF MSEK ~260 AS PER END OF Q2 2013





VISION AND MISSION





SMARTER PACKAGING DRIVING GROWTH



Packaging without boundaries



Packaging that boosts brands and attracts consumers



Packaging that lowers transport costs



Packaging that reduces environmental impact



Packaging that increases productivity





SMARTER PACKAGING DRIVING GROWTH















KEY FINANCIALS

	Q2 2013	vs. Q1 2013	Jan-Jun 2013	vs. Jan-Jun 2012	
Net sales, SEKm	4 973	-3%	10 105	+114%	
Adjusted operating profit, SEKm	318	-26%	750	+111%	
Return on capital employed, %*	6%	-1 p.p.	6%	-8 p.p.	
Operating cash flow, SEKm	94	-70%	403	+484%	
Net debt/equity, multiple	0.85	+0.05	0.85	+0.60	

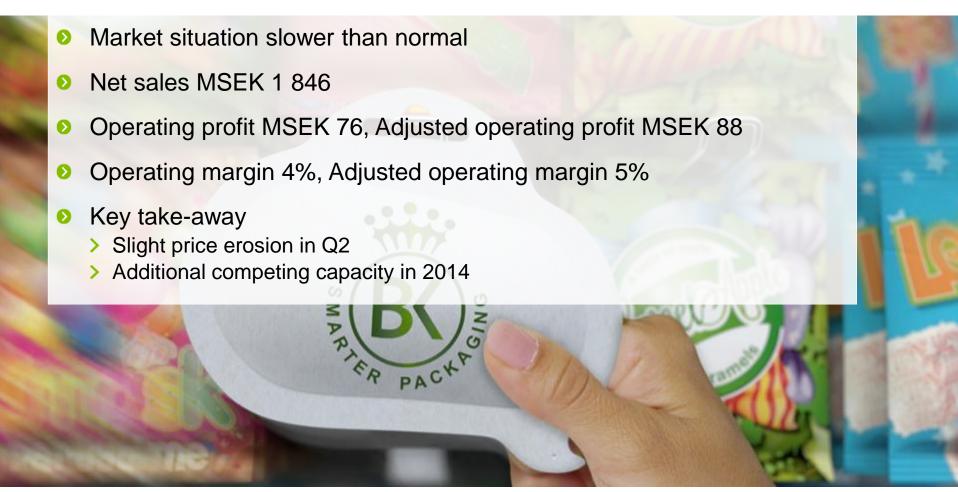


STRONG SEK STILL CHALLENGING





BUSINESS AREA PACKAGING PAPER





BUSINESS AREA CONSUMER BOARD



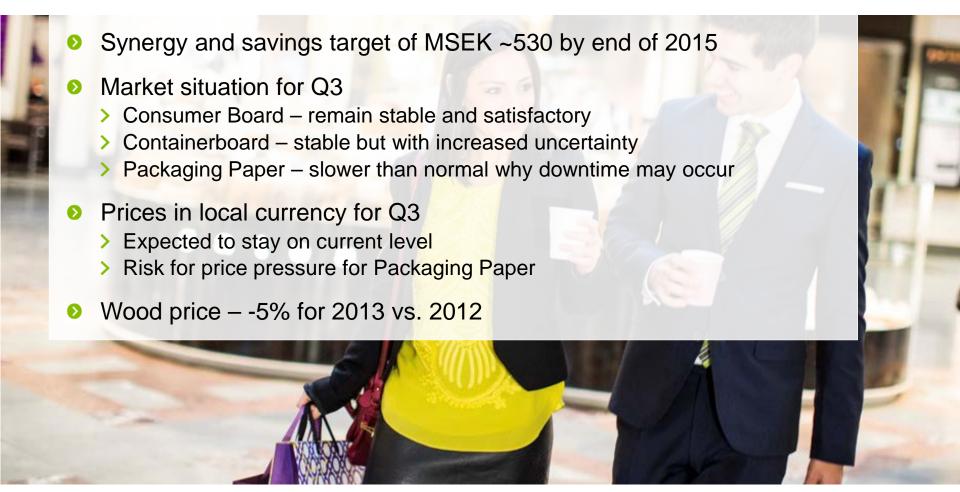


BUSINESS AREA CONTAINERBOARD






OUTLOOK





CAPITAL MARKETS DAY ON 14 NOVEMBER 2013

Capital Markets Day in Stockholm on 14 November 2013. More info will be posted on www.billerudkorsnas.com





Q&A

