



Nordea Forest Products & Paper Seminar | May 2014

Per Lindberg, CEO and President, and Susanne Lithander, CFO

1







## **BILLERUDKORSNÄS IN FACTS & FIGURES**

NET SALES (2013)

20

**Billion SEK** 

OPERATING PROFIT (2013)

1.1
Billion SEK

8

#### **PRODUCTION UNITS**

(packaging paper, consumer board, containerboard and pulp)

Beetham
Frövi/Rockhammar
Gruvön
Gävle
Karlsborg
Pietarsaari
Skärblacka

Tervasaari

4 300 NUMBER OF EMPLOYEES

**BUSINESS AREAS** 

**37%** 

#### **PACKAGING PAPER**

Share net sales (2013)

36%

#### **CONSUMER BOARD**

Share net sales (2013)

16%

**CONTAINERBOARD** 

Share of net sales (2013)

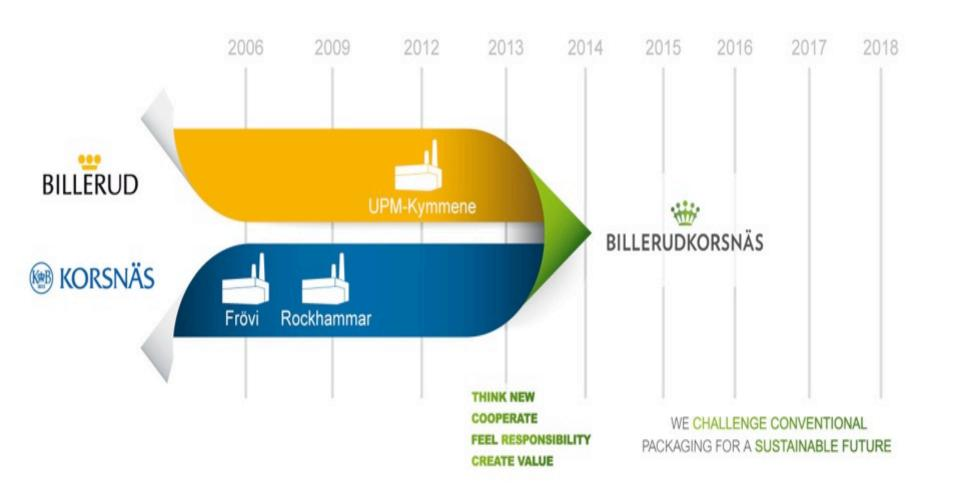
A STRONGER PLATFORM FOR GROWTH AND PROFITABILITY

WITH A FOCUS ON CUSTOMER VALUE, INNOVATION AND SUSTAINABILITY

CREATING NETWORKS WITH AN OPEN MIND



## CREATING A PLATFORM FOR THE FUTURE





# FOCUSING ON PRIMARY FIBRE-BASED PACKAGING MATERIALS



- High performance packaging materials
  - Target customer segments requiring strong, light and/or pure packaging



- Smarter solutions
  - > Focus on value added to customers rather than price



- 75% of sales going to consumer sectors
  - > Food & Beverages is largest market segment with ~60% of sales



- Sustainable innovation is key
  - Consumers prefer paper over plastics\*

\*IPSOS, 2007.



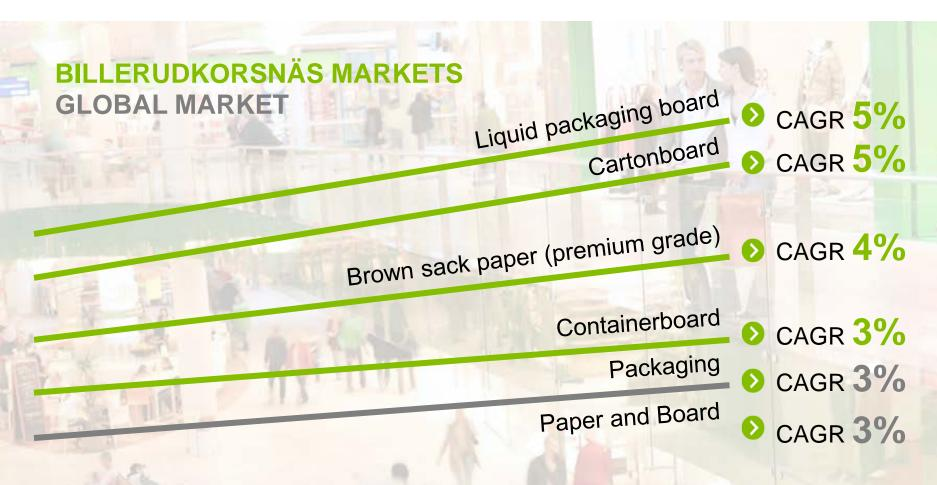
#### **LEADING POSITIONS**



<sup>\*</sup> For High-Porosity Sack Paper



# OUR MARKETS ARE GROWING FASTER THAN THE AVERAGE PACKAGING MARKET





# OUR ROAD MAP TO SUSTAINABLE PROFITABLE GROWTH

**GROW IN LINE WITH THE MARKET** 

Building a strong platform for growth

Using innovation to drive competitiveness

Accelerating growth through strategic investments





### **ACHIEVING 15-20% ORGANIC GROWTH BY 2018**

#### **CONTAINERBOARD**



#### **BA** market CAGR



- Value growth
  - Increase margins on existing portfolio

**PACKAGING PAPER** 



0-4% CAGR

- Selective growth
  - Target growth in selected segments, balancing additional capacity

#### **CONSUMER BOARD**



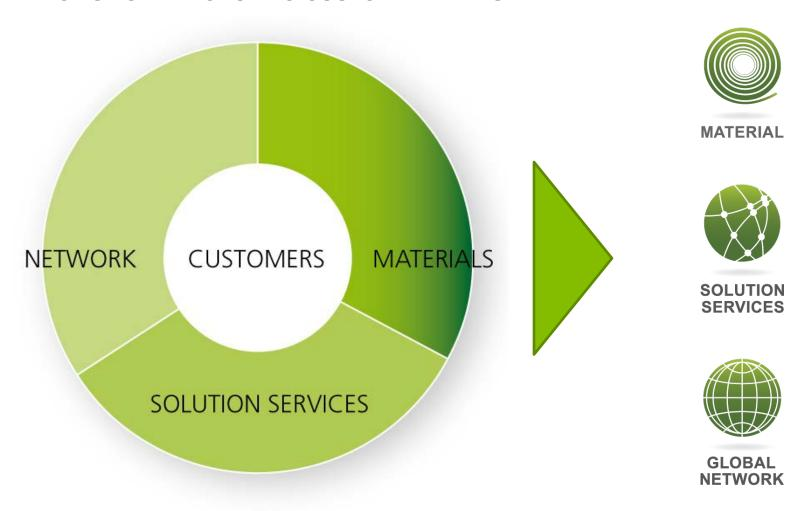
4-5% CAGR

- Volume growth
  - Increase volume in key markets



### **BUSINESS MODEL**

#### A HOLISTIC APPROACH TO CUSTOMER NEEDS





## **WORLD-CLASS PACKAGING MATERIALS**



#### **PACKAGING PAPER**



Sack paper



#### **CONSUMER BOARD**



Cartonboard



#### **CONTAINERBOARD**





### **SOLUTION SERVICES**



- Comprehensive knowledge of the whole value chain
- Strong technical knowledge of packaging design
  - Expert assistance in the areas of packaging optimisation, print support and conversion support









## **GLOBAL NETWORK**



Packaging manufacturers

Machine manufacturers

Research institutes





More than 2 000 customers and packaging partners in more than 100 countries



## STRONG DEMAND FOR HIGH PERFORMANCE MOVING FORWARD





### **BRAND OWNER BENEFITS**

Stretch boundaries

**FRESHER THINKING** 

BANAME

Increase productivity

**GREATER RESULTS** 

Lower transport costs

**SMOOTHER JOURNEYS** 

Reduce environmental impact

BRIGHTER FUTURES

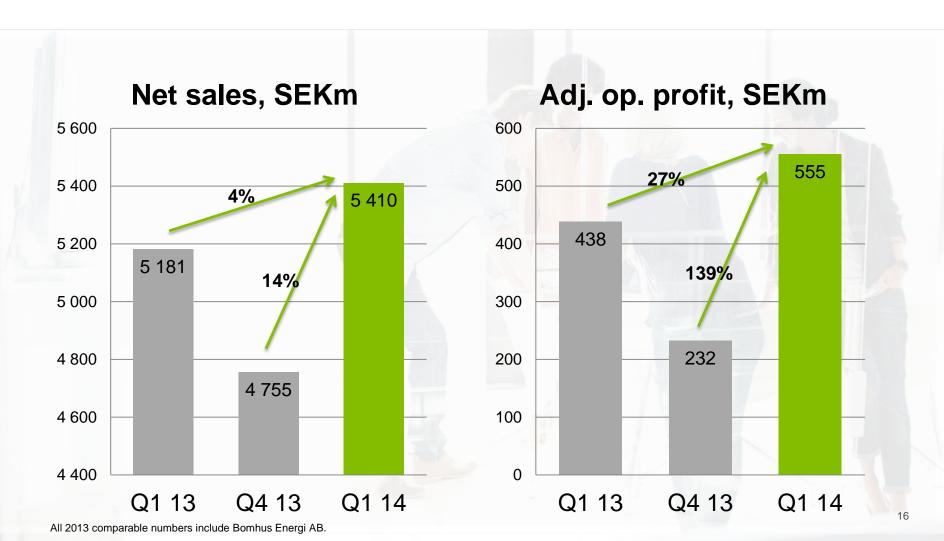
Boost brands. Attract consumers

**SHARPER BRANDS** 



### **KEY HIGHLIGHTS Q1 2014 INTERIM REPORT**

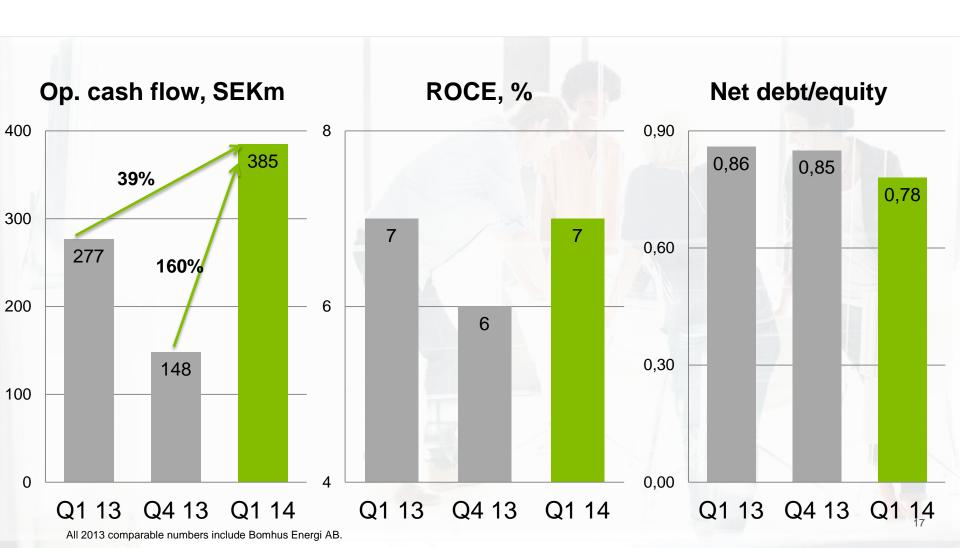
NET SALES SEK 5 410 MILLION. ADJUSTED OPERATING PROFIT SEK 555 MILLION





### **KEY HIGHLIGHTS Q1 2014 INTERIM REPORT**

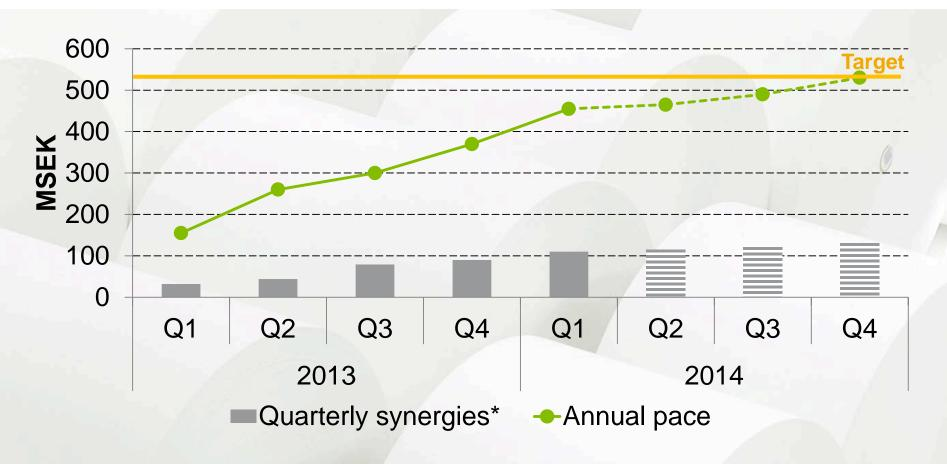
CASH FLOW SEK 385 MILLION. ROCE 7%, NET DEBT/EQUITY 0.78





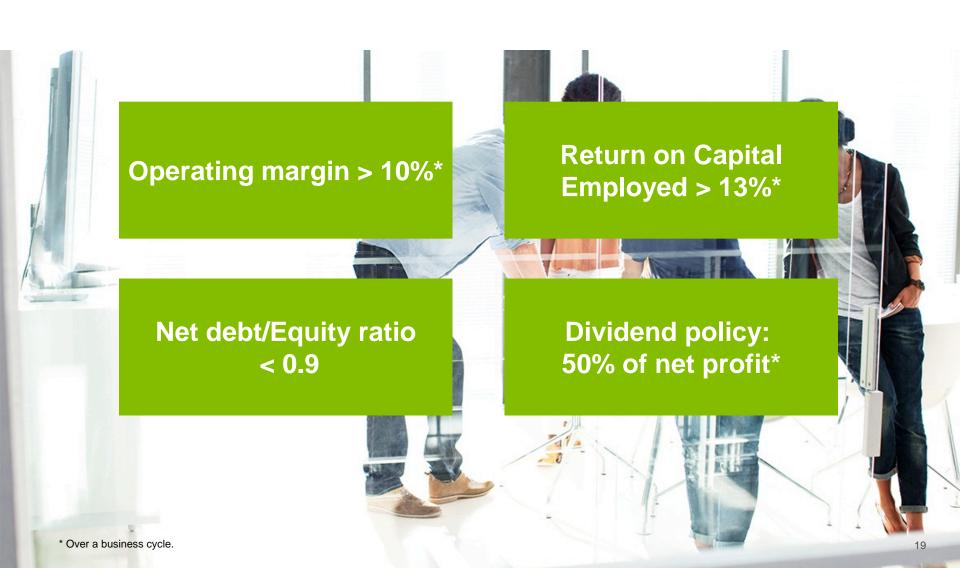
# ON TRACK TO REACH SYNERGY TARGETS AHEAD OF PLAN

ANNUAL PACE OF MSEK ~445 AS PER END OF Q1 2014





## FOUR FINANCIAL TARGETS





#### OUTLOOK

- Demand and order situation is expected to remain stable during the second quarter 2014 for all business areas
- Average prices in local currency are anticipated to stay on current level for the second quarter 2014 for all business areas
- Wood prices are expected to stay on current level for the second quarter of 2014
- The target of approximately SEK 530 million in annual synergies and savings is unchanged, and is expected to be reached by the end of 2014



## Q&A

